DeRoyal

PneuGel™ Tennis Elbow Support

Single Patient Use Only

Rx Only



Please read all instructions, warnings, and precautions before use.

INTENDED USE

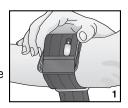
Intended for lateral and medial epicondylitis

PRECAUTIONS

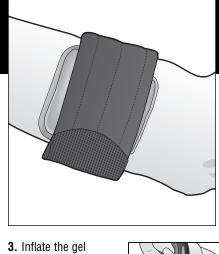
Consult your clinician immediately if you experience sensation changes, unusual reactions, swelling or increased pain while using this product. Use caution when fitting this product on patients with reduced sensitivity. Patients with circulation problems should not over tighten the strap. Product should be worn during activity only. Remove product when in a resting position or sleeping.

DIRECTIONS FOR USE

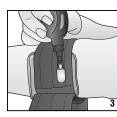
- 1. With the gel bladder affixed to the strap, wrap the strap around the forearm about 1"-2" below the elbow.
- 2. Make sure the gel bladder is placed over the forearm

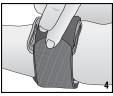






bladder to desired pressure using the clear tip of the pump. If you over inflate simply insert the black tip of the pump to release the proper amount of air. WARNING: Over inflation could cause numbness and reduce circulation.





4. Use the remaining part of the strap to cover the valve and provide a secure fit. DO NOT OVERTIGHTEN! SLIGHT PRESSURE IS SUFFICIENT.

COLD THERAPY INSTRUCTIONS: The

removable gel bladder may be placed in the freezer to provide cold therapy. The gel bladder can be placed in the freezer overnight, but it is generally ready for use within two hours in the freezer. Consult a physician prior to using cold therapy. WARNING! THIS PRODUCT IS NOT DESIGNED FOR WARM THERAPY, DO NOT PLACE IN A MICROWAVE OVEN.

CLEANING INSTRUCTIONS

Remove gel bladder and hand wash strap with a mild detergent. Air Dry.



PneuGel™ Tennis Elbow Support

Single Patient Use Only

Rx Only

IMPORTANT INFORMATION

Please read all instructions, warnings, and precautions before use.

INTENDED USE

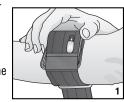
Intended for lateral and medial epicondylitis

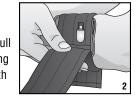
PRECAUTIONS

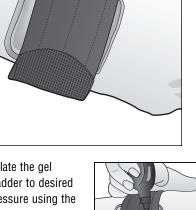
Consult your clinician immediately if you experience sensation changes, unusual reactions, swelling or increased pain while using this product. Use caution when fitting this product on patients with reduced sensitivity. Patients with circulation problems should not over tighten the strap. Product should be worn during activity only. Remove product when in a resting position or sleeping.

DIRECTIONS FOR USE

- 1. With the gel bladder affixed to the strap. wrap the strap around the forearm about 1"-2" below the elbow.
- 2. Make sure the gel bladder is placed over the forearm muscle area and pull strap through d-ring closure. Secure with hook.







3. Inflate the gel bladder to desired pressure using the clear tip of the pump. If you over inflate simply insert the black tip of the pump to release the proper amount of air. WARNING: Over inflation could cause numbness and reduce circulation.



4. Use the remaining part of the strap to cover the valve and provide a secure fit. DO NOT OVERTIGHTEN! SLIGHT PRESSURE IS SUFFICIENT.

COLD THERAPY INSTRUCTIONS: The

removable gel bladder may be placed in the freezer to provide cold therapy. The gel bladder can be placed in the freezer overnight, but it is generally ready for use within two hours in the freezer. Consult a physician prior to using cold therapy. WARNING! THIS PRODUCT IS NOT DESIGNED FOR WARM THERAPY, DO NOT PLACE IN A MICROWAVE OVEN.

CLEANING INSTRUCTIONS

Remove gel bladder and hand wash strap with a mild detergent. Air Dry.







Manufacturer:

Sroufe Healthcare Products Inc. P.O. Box 347 Ligonier, IN 46767

Distributor:

DeRoyal 200 DeBusk Lane, Powell, TN 37849 U.S.A. 888.938.7828 865.938.7828

©2004 DeRoyal. All Rights Reserved. Part #0-1805 Revised 9/04



Manufacturer:

Sroufe Healthcare Products Inc. P.O. Box 347 Ligonier, IN 46767

Distributor:

DeRoyal 200 DeBusk Lane, Powell, TN 37849 U.S.A. 888.938.7828 865.938.7828

©2004 DeRoyal. All Rights Reserved. Part #0-1805 Revised 9/04